

# MyLearn Info Pack: STUDENTS

Media Design School





## **CONTENTS**

- 1. What is MyLearn
- 2. Access
- 3. Your MyLearn Dashboard
- 4. MyLearn & Web Browsers
- 5. GuideMe
- 6. Technical Support
- 7. More information



## What is MyLearn

MyLearn is Media Design School's new online learning platform.

Content is everywhere, but MyLearn is where you will find your community and connect with other students, lecturers and teachers.

MyLearn will give you the best opportunity to learn online using Microsoft Teams, video and heaps of other tools that help you learn anywhere, anytime.

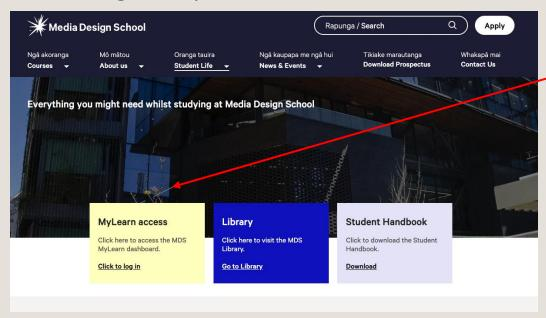
MyLearn is replacing Blackboard, our current online learning platform.

But don't worry – you will still have access to your old subject content and assessments in Blackboard.



## MyLearn: how to access

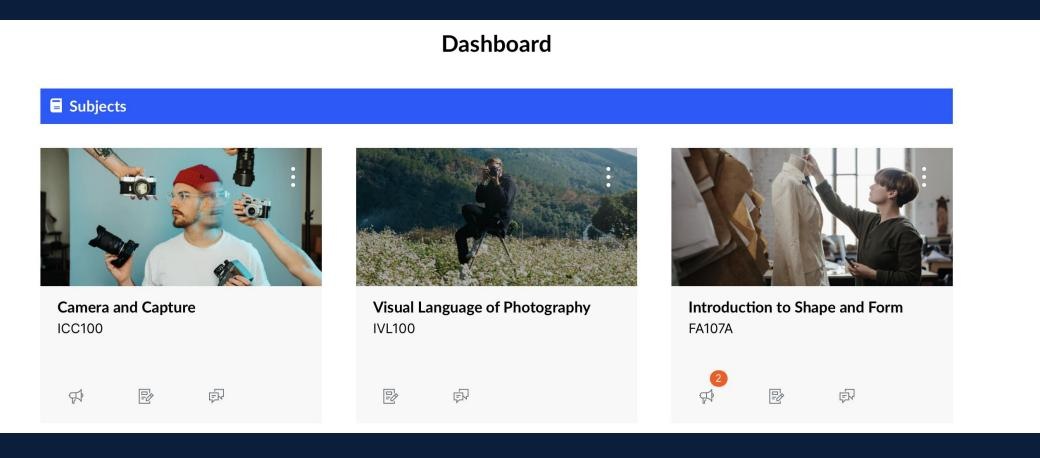
- You can access MyLearn via the Student Information dashboard HERE.
- Click through to MyLearn Access





## YOUR MYLEARN DASHBOARD

Once you've enrolled in your subjects, they will appear here 1 week prior to the trimester starting.





## **MyLearn and Browsers**

- Recommended that Safari is not used
- Preferred browser to use MyLearn is Chrome. However, it recommended that 'Prevent Site Tracking' is turned on.

This is to ensure that you can link out to tools like Microsoft Teams directly from MyLearn

 To make sure site tracking is enabled please refer to instructions <u>here</u>





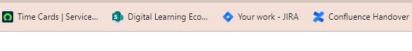
### **GUIDEME**

MyLearn's in platform help tool

GuideMe is your personal guide to all things MyLearn. When you first log on to MyLearn you may notice there is a prompt to 'Get Started'.

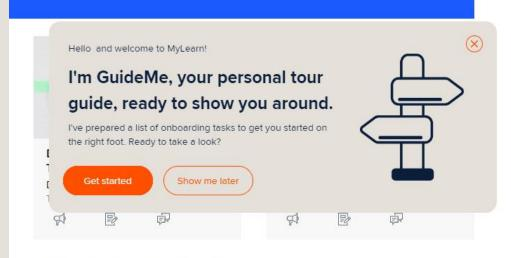
We have put together a list of tasks and guides that will help you get started in MyLearn on the right foot. Simply select 'Get Started' from the popup when you login to start working through these tasks.







#### Dashboard

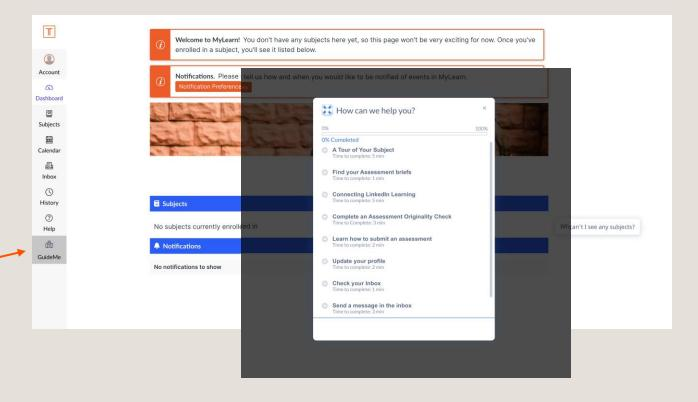




## **GUIDEME**

MyLearn's in platform help tool

GuideMe can also be accessed at any time by opening the 'GuideMe' menu as shown here.





## MyLearn on Mobile

#### Installing the Canvas mobile app

- Download the Canvas Student app from the App Store or Google Play Store
- Once installed, open the app, press "Find my school", and type "Media Design School MyLearn"
- From here you can sign in using your student email and password.

#### **Installing the Teams mobile app**

- Download the Microsoft Teams app from the App Store or Google Play Store
- 2. Once installed sign in using your Torrens student email and email password
- 3. You will then have access to the same class channels and chats available in the Teams desktop or web apps. You can attend live classes, communicate with your learning facilitator and talk to your peers all from your mobile device.







## **Need more information?**

